Sacramento River Fall-run Chinook Spawner-Recruit Relationship

2003-2023

Brad Cavallo Cramer Fish Sciences

Estimating spawner-recruit relationships for Sacramento River Fall Chinook based on natural-area escapement and the Sacramento Index adjusted by proportion natural-origin escapement estimates

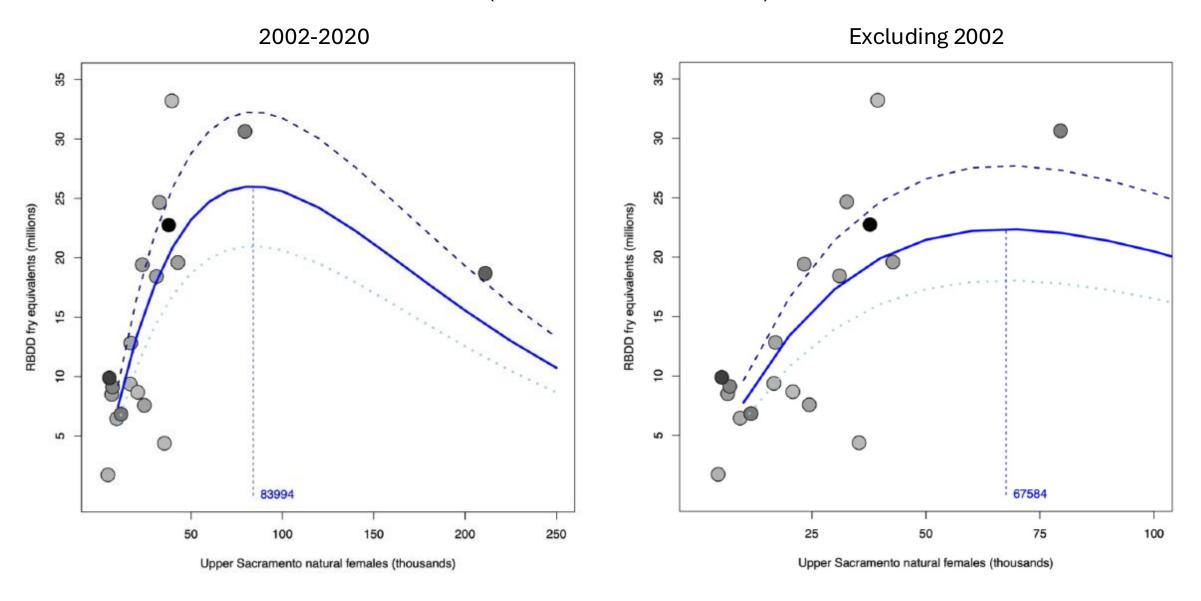
Will Satterthwaite will.satterthwaite@noaa.gov

NON PEER-REVIEWED DRAFT, FOR DISCUSSION PURPOSES ONLY

Developed for the Pacific Fishery Management Council's Salmon Technical Working Group which is evaluating possible changes to the Sacramento Index

Upper Sacramento fall-run spawner-recruit relationships

(with flow as env. covariate)



Upper Sacramento fall-run spawner-recruit relationship

- 2002 excluded
- Brood Years labeled
- 2021-23 added

Caveats:

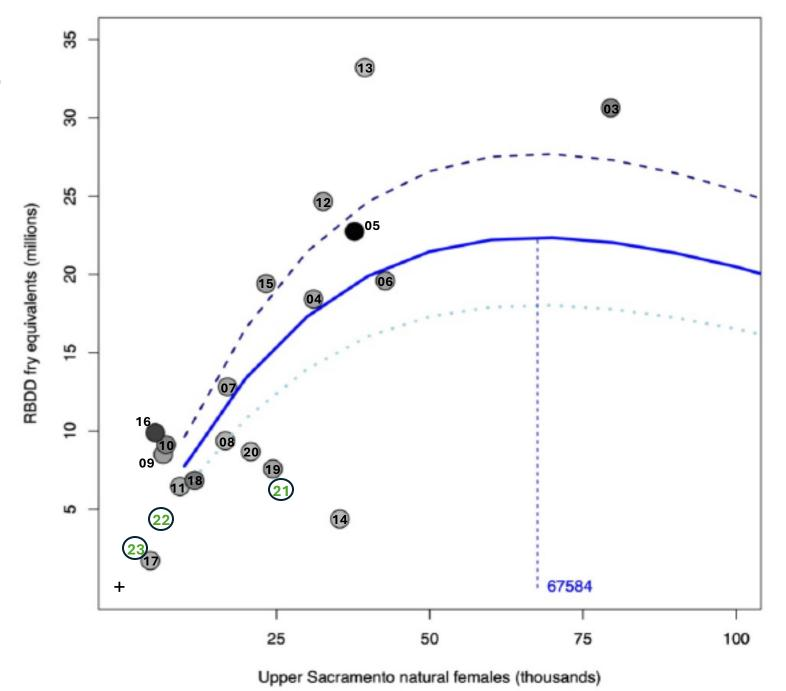
Recent fall-run juvenile production estimates may change

- Smolt to fry equivalents
- Run and origin corrections

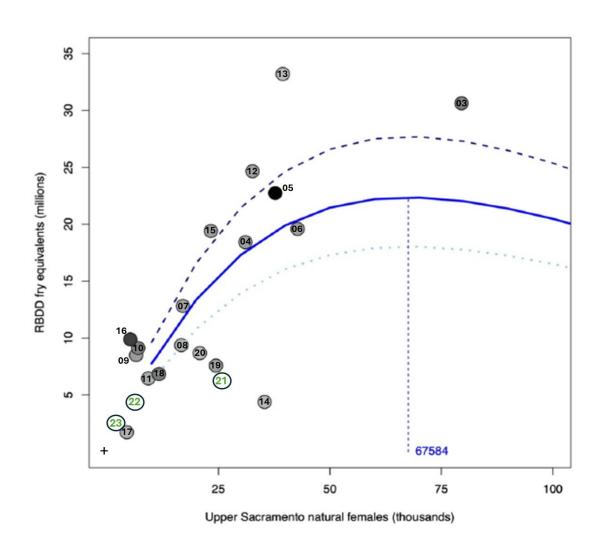
Lack of observations with female spawning abundance <45,000 fish and at high flows

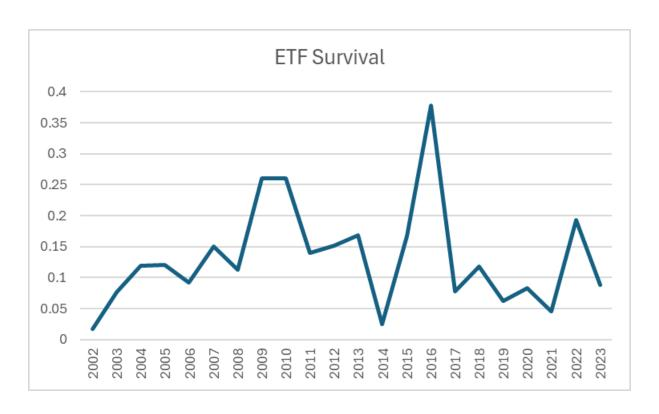
Flow covariate analysis preliminary

Consider additional env. covariates



Stock-recruitment vs. Egg-to-fry Survival





(Assuming 5,000 eggs/female for all years)

Take aways

- Spawner-recruit analysis is useful
 - Integrates adult and juvenile abundance data
 - Allows visual interpretation, provides basis for covariate analyses
- RBDD monitoring represents juvenile fall-run production from the mainstem Sacramento River, Clear Creek, Battle Creek and several smaller tribs
 - Spawning-area specific contributions uncertain, likely vary from year to year
- How might we improve resolution of Sacramento River fall-run Chinook stock-recruitment data?

Stock-recruitment With and Without Flow Covariate

